

PRODUCT DATA SHEET

SUMMIT SERIES VERTICAL MULTISTAGE
DRIVE KIT

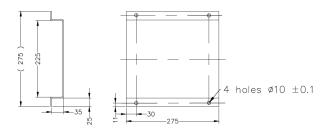
BIA-1VMS5/10M-DRIVE • 812396

Image illustrative only



INCLUDES

- Galvanised single pump base
- VMS Pump
- NXT Drive (Variable Frequency Drive)
- 4-20mA 16 bar Pressure Transducer
- Stainless Steel Counter Flanges
- Gaskets to suit Counter Flanges
- Watermarked Spring Check Valve
- Manifold (304 Stainless Steel)
- 30 Bar Liquid Filled Pressure Gauge
- Outlet side SS Isolation Valve
- BPT18 25 bar rated Pressure Tank with 304 SS 25mm isolating valve



Base 275 x 275mm x 35mm high

PRODUCT INTRODUCTION

The Bianco NXT Summit Series Drive Controller Kits are an all-in-one solution designed to achieve advanced control, enhanced protection and optimal energy efficiency with the Bianco NXT range of Variable Frequency Drives.

Featuring the latest touch screen technology and an intuitive user friendly menu, these kits provide easy access to all the information you need.

SUMMIT SERIES VMS solutions are designed for performance, reliability and ease of use.

PUMP TECHNICAL DATA

RATED FLOW [M3/H]	4m3/hr
MAX FLOW	6m3/hr
MAX HEAD	110.7M
OPTIMUM OPERATING RANGE	2.41m3/hr @ 102.4m 39.4% eff
	5m3/hr @ 89.9m 56.6% eff
WORKING AIR TEMP	0°C - 40°C
LIQUID TEMPERATURE	-15°C - 120°C
HIGHEST EFFICIANCY	58.4%
MAXIMUM PUMP PRESSURE	33 bar
NET WEIGHT (KG)	38kg

RATED VOLTAGE/CURRENT	Single phase 230V +10% - 6%
RATED CURRENT	11.8 amps
CAPACITOR	40uF
POWER (KW)	2.2kW 2 pole
MOTOR IP RATING	IP55
MOTOR INSULATION	Class F
MOTOR EFFICIENCY STD	I.E.3
MOTOR EFFICIENCY	84.2%
cos Ø	0.84
MECHANICAL SEAL	AS-L-12
OUTLET DIN FLANGE	DN32





PRODUCT DATA SHEET

SUMMIT SERIES VERTICAL MULTISTAGE

BIA-1VMS5/10M-DRIVE • 812396

DRIVE KIT

BIA-NXT-DRIVE1-37-240



PRODUCT DETAILS

The NXT DRIVE Series are a range of pump-specific Variable Frequency Drives designed for the Australasian market with both the end-user and the technician in mind.

Featuring a full colour touch screen interface for clear concise system information, fault codes and protection notices with a handy setup wizard so you're always in control. NXT DRIVE is both simple to set up and to use.

Perfect for achieving onstant pressure management of a single pump with advanced control, enhanced protection and optimal energy efficiency

Single Phase 230VAC IN / Single Phase 230VAC OUT

TECHNICAL DATA

INPUT VOLTAGE	1Ph 220VAC +/-15%
INPUT FREQUENCY	50/60Hz 5% flucuations
OUTPUT VOLTAGE	1 phase 230VAC out
OUTPUT FREQUENCY	0 - 200Hz
OUTPUT RATING	17 amps. Nominal 3.7kW
SPEED HOLDING PRECISION	+/- 1%
INGRESS PROTECTION	I.P. 54
OPERATING TEMPERATURE	-10°C to +40°C

FEATURES

- Control and protect pumps up to 3.7kW (17 amps)
- Variable frequency control to achieve constant pressure control
- Minimise wasted energy and reduce the need for large pressure tanks
- 'Soft-start' with low motor start current
- Flow, pressure and current protections
- RS485 comms
- 25 plain language fault messages
- Provides protection from; dry run, high and low voltage, input and output short circuits, high and low water pressure, input and output phase failure, high temperature and sensor faults
- 24V, 10V and 5V supply circuits
- Digital and analogue (voltage or current) inputs
- Relay and analogue outputs
- Multi-functional terminals

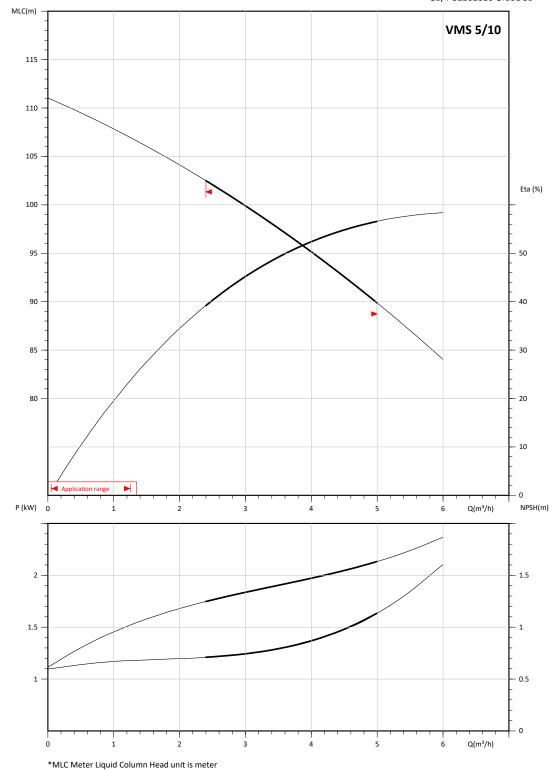




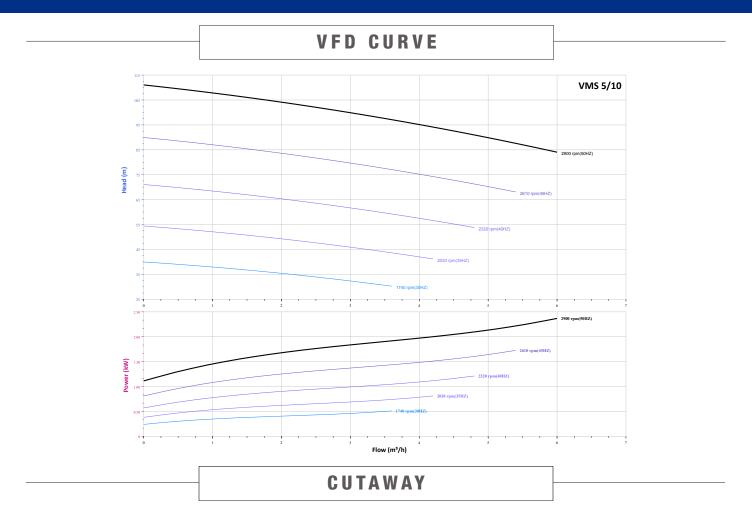
PERORMANCE CURVES

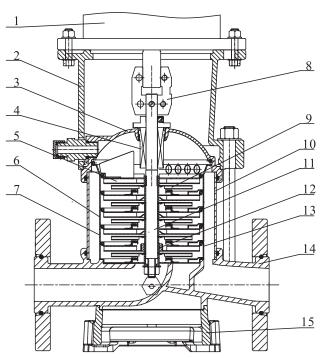
The hydraulic performance curve have been tested with water at 20°C, density 1000kg/m³, and at 1bar atmospheric pressure.

GB/T 32162016 Grade 3B



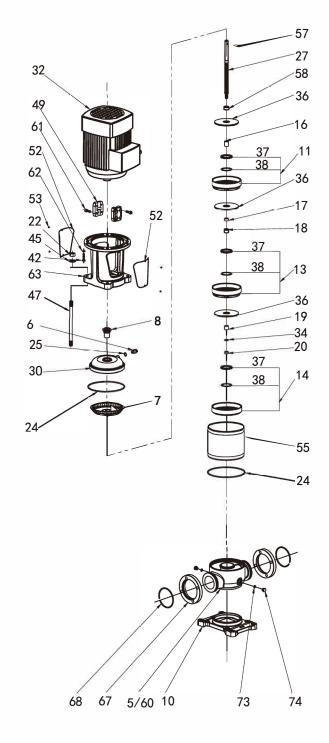






Motor	/
Bracket	Ductile Cast Iron
Seal Base	Stainless / Ductile Cast Iron
Mechanical Seal	AS-L-16
Top Diffuser	Stainless Steel
Diffuser	Stainless Steel
Support Diffuser	Stainless Steel
Coupling	Stainless Steel
Impeller	Stainless Steel
Cylinder	Stainless Steel
Shaft	Stainless Steel
Intermediate Bearing	SIC / WC
Inducer	Stainless Steel
Inlet/Outlet Chamber	Stainless Steel / Ductile Cast Iron
Base	Ductile Cast Iron
	Bracket Seal Base Mechanical Seal Top Diffuser Diffuser Support Diffuser Coupling Impeller Cylinder Shaft Intermediate Bearing Inducer Inlet/Outlet Chamber





- 6 Air vent plug7 Top diffuser
- 8 Mechanical seal
- 10 Base plate
- 11 Diffuser
- 13 Support diffuser
- 14 Inducer
- 16 Impeller sleeve
- 17 Short impeller sleeve
- 18 Wear ring
- 19 Inlet impeller cover
- 20 Lock nut
- 22 Nut
- 24 O-ring
- 25 O-ring
- 27 Pump shaft 30 Seal base
- 32 Motor
- 34 Washer 36 Impeller
- 37 Choma cover
- 38 Choma
- 42 Blot
- 45 Washer
- 47 Stay bolt
- 49 Coupling
- 52 Coupling guard 53 Screw
- 55 Cylinder
- 57 Shaft pin
- 58 Locating sleeve
- 60 Common inlet and outlet chamber
- 61 Socket head cap screw
- 62 Washer
- 63 Bracket
- 67 Flange
- 68 Flange retaining ring
- 73 O-ring
- 74 Drain plug

WARRANTY / CERTIFICATIONS







